




POST POINTING with Brødbæk & Co.



Added value - for your timber



















Post Pointing with Brødbæk & Co.

The post pointing line can ideally be integrated in a stacking line

Max. timber dimensions : 200 x 200 mm

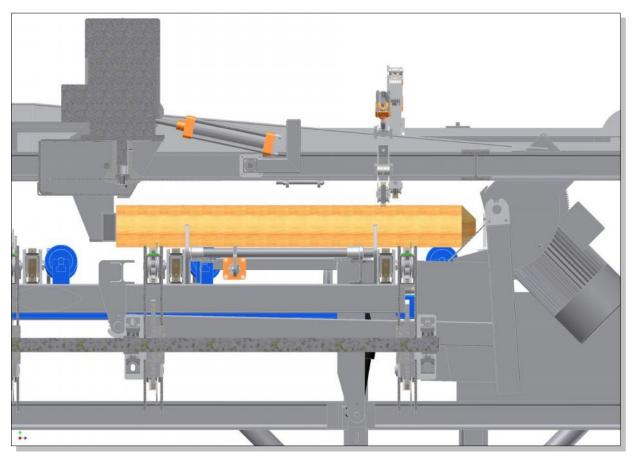
Max. cutting depth : 175 mm

Max. cutting angle : 20°

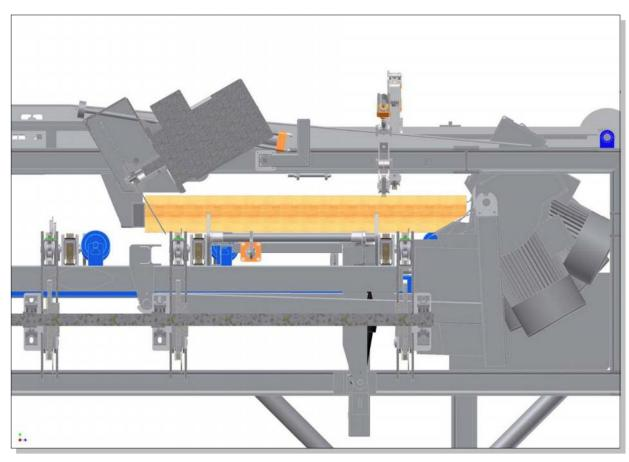
The standard line is featuring:

- 4 post pointing saw units 11 kW each & ø 650 mm saw blade
- 4 pneumatically actuated post turning units
- 4 pneumatically operated top pressure units for safe and accurate post pointing
- Weather top saw unit
- Hydraulic rise & fall of the entire pointing unit to swing in and out of action.
- Capacity: 16-20 pcs. /min. depending on actual dimensions.

Enquire regarding your specific requirements – Brødbæk & Co. will provide a specialized yet modular solution.



Example shown is 175 x 175 mm diamond topped at 45°



Example shown is 175 x 175 mm post pointed at 30° and weather topped at 30° $\,$



Diamond topping of 175 x 175 mm posts



The weather top saw unit in action



Finished pack of timber with added value

Brødbæk & Co. A/S Mølgårdvej 1 DK-7173 Vonge Denmark

管: +45 7580 3599 Fax: +45 7580 3581 E-mail: sales@brodbaek.dk Website: www.brodbaek.dk

Donrocontative	_	
Representative	بد	: